

### GRADUATE RECORD EXAMINATIONS®

## **Practice General Test #1**

Figure Supplement: Large Print (18 point)

Sections 3 and 4

Figures for:

Sections 3 and 4: Example 2

Section 3: Section 4:

Question 1Question 3Question 6Question 6Questions 17-20Question 9

Question 11 Question 16

Questions 17-20

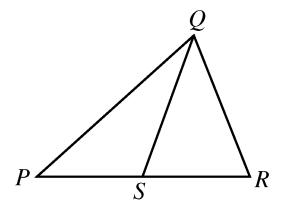
Question 25

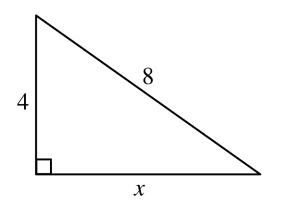


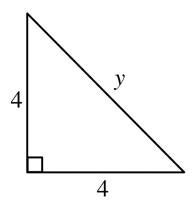
Copyright © 2009 by Educational Testing Service. All rights reserved. ETS, the ETS logo, GRADUATE RECORD EXAMINATIONS, and GRE are registered trademarks of Educational Testing Service (ETS) in the United States and other countries.

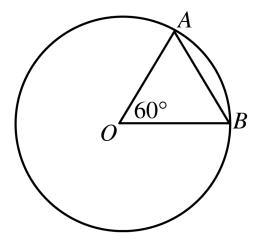


Section 3 Example 2









Section 3

Questions 17-20

Corporate Support for the Arts by Sector in 1988 and 1991

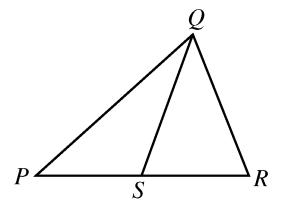
Total for 1988: \$630 million

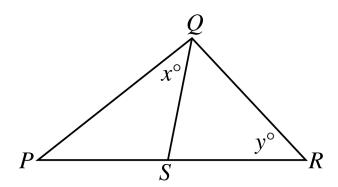
Total for 1991: \$520 million

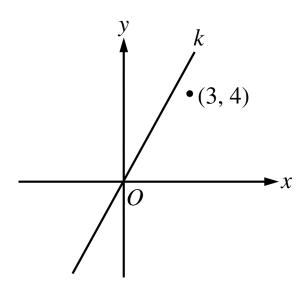
20%18%— Other **1991** Wholesale <u>~9</u><u>~8</u>. ] 1988 **-** %8 Retail 19% Services Manufacturing 20% 31% 22% 17% Real Estate Insurance, Financial, 26% 5% Percent 40 -30 -20 -

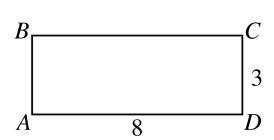
- / -

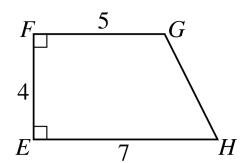
Section 4 Example 2

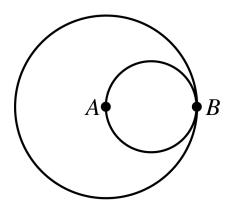


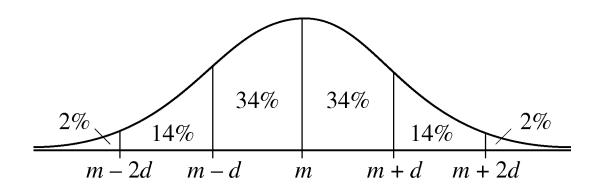












# STUDENT ENROLLMENT AT A SMALL COLLEGE

Distribution of Enrollment by Class and Gender Total Enrollment: 1,400

Class	Males	Females
Freshmen	303	259
Sophomores	215	109
Juniors	182	88
Seniors	160	84
Total	098	540

Percent of Total Enrollment Majoring in Selected Academic Areas

Area	Percent
Humanities	33%
Social sciences	30%
Physical sciences	24%

Note: No student is majoring in more than one area.

